Long Range Precision Bracket Assembly Guide



Unboxing

Once opening the box you will find...

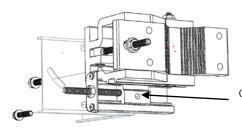
- 1 L-Bracket
- 1 Adjustment Assembly
- 1 Pole Bracket
- 4 15mm M8 Bolts with flat and split lock washer
- 3 25mm M8 Bolts with flat and split lock washer
- 1 40mm M8 Bolts with flat and split lock washer
- 4 120mm M8 Bolts with Lock nut

Tools/Items Required

13mm Wrench

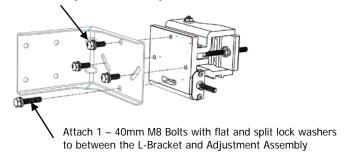
For helpful training and user case information please go to ignitenet.com/support

Assembly

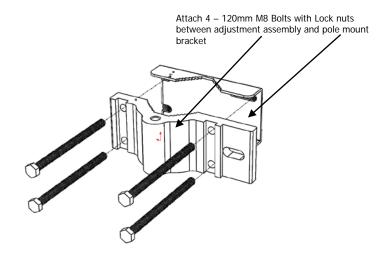


Center the vertical adjustment slide on the bracket

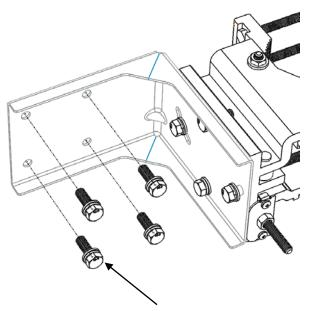
Attach 3 – 25mm M8 Bolts with flat and split lock washers to between the L-Bracket and Adjustment Assembly



Attach Pole Bracket



Attach MetroLing



Attach 4 – 15mm M8 Bolts with flat and split lock washers to your MetroLing unit

Aiming

